

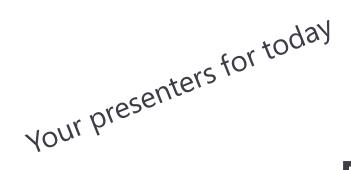
Easier for Owners, easier for ESCOs, ePX: the eXpress way to capture and report project results



Energy Efficiency & Renewable Energy







Dale L. Hahs, ESC

dhahs@energyservicescoalition.org



Liz Stuart, LBNL

epb-support@lbl.gov





You asked for a streamlined, flexible, customizable means of entering, saving and reporting project information in a way that fits *your* needs.



eProject eXpress (ePX) is the NEW streamlined, tailored pathway for state and local governments to document, track, and demonstrate the ongoing value of their energy retrofits.

The eXpress solution to your project reporting needs!

eProject eXpress (ePX) Overview

- Secure, web-based project tracking/reporting system for ESPC projects
- Free resource maintained by LBNL for U.S. DOE
- Streamlined for use by State and Local Government project practitioners
- ePX enables Program and Project Owners and their ESCOs to securely:
 - Review top level statistical summary of all reported project activity in a state
 - Preserve and track summary project and Measurement & Verification data in perpetuity
 - Self-generate reports illustrating program and project impacts including: Utility (energy and water), Environmental (GHG) and Economic (jobs) impact
 - Archive project files along with the project summary data
 - Project specific information granted to registered ePX users by per project invitation only

Benefits for *Program and Project Owners*

- Provides free, secure, web-based accessible, summary data and file storage
- Provides flexibility for state programs and/or users to define "fields to fill"
- Consolidated summary of project information and estimated achievements
- Consolidated summary of post construction and annual validated project achievements
- Provides the ability to customize data collection fields
- Energy data presented in units corresponding to utility bills
- Streamlined report generation to illustrate project and portfolio summary and results achieved
- Allows for 3rd party Project Viewers



Benefits for *Energy Service Companies (ESCOs)*

- Highly streamlined, single page project data entry forms
- Allows for consensus expectations of summary data to provide
- Enables Owners to self-produce project, portfolio or program reports as needed
- Allows for portfolio or program standardization of data and files for compliance
- Provides free, secure summary data and file storage that is easily accessible in perpetuity



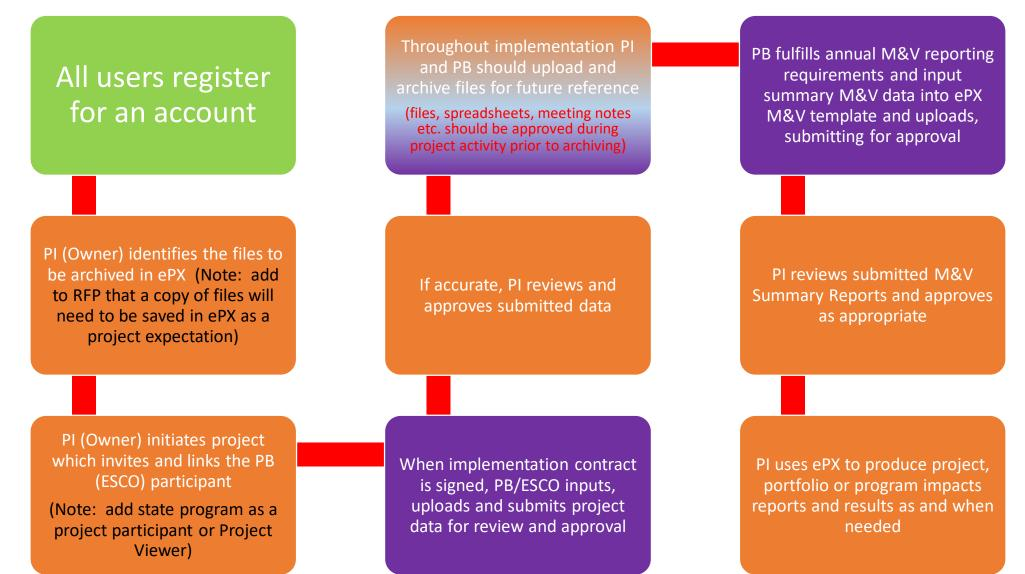
Benefits for *Program Managers and State Energy Officials*

- Enables program managers and project owners to communicate project successes to stakeholders and the public
- Allows program standardization of data and archived files
- Provides on-demand customized reporting of program impact and achievements
- Provides free, secure summary data and file storage—that is easily accessible in perpetuity
- New state roll up report allows contrast of state program portfolio vs all reported state project activity
- Can illustrate the impact of GESPC projects on state efficiency, economic and environmental stewardship goals



Typical eProject eXpress Workflow

Invited Project Viewers can see approved projects





eProject Builder (ePB) is a secure, web-based data management platform that allows customers and ESCOs to preserve, track and report information for their portfolio of energy projects. Read about the benefits of ePB below.

- · ePB offers a full-featured suite of capabilities for all users.
- NEW ePB introduces eProject eXpress (ePX) for state and local governments and other users seeking streamlined functionality.

Click here to learn more and see which ePB is right for your project.



NEW: eProject Builder introduces eProject eXpress (ePX) for state and local governments and other users seeking streamlined functionality



Email *
Password *
Forgot Password?
+∂ Login
New to eProject Builder? Request an Account?

https://eprojectbuilder.lbl.gov/



🕅 ePB Project Statistics - Help/Documentation About

eProject Builder/eProject eXpress Account Registration Form

First Name is required. Last Name is required. Title * Organization * Attle is required. Organization is required. Address * City * Address is required. City is required. Country City is required. United States Zip * Zip is required. • Office Email Address * Phone Number * Email is required. A phone number is required.	Select an option *	☐ Market Segment(s) You Work In
Address is required. Country United States Zip * Zip is required. Office Email Address * Email is required. Aphone number is required. Aphone number is required.	Please select an option from the list.	 Federal Government State/Local Government Healthcare K-12 Schools University/College
	Select an option Yes • Register for the next introductory demonstration and training webinar (held monthly) • Register for the next advanced training webinar on the M&V module and analysis and reporting feature (held quarterly)	 Industrial Commercial (Leased) Commercial (Owner-occupied) Public Housing Residential Retail (Leased)
Training site - to explore the tool for both ePB and ePX users	How did you hear about eProject Builder? Select an option * Please select an option from the list.	 Retail (Owner-occupied) Hotel/Hospitality Other

- Register for account(s) on main site, training site or both <u>https://eprojectbuilder.lbl.gov/</u>
- 2nd email is required for training site; user receives both ESCO and customer type roles to explore complete project entry and approval cycle

Landing Page – Choose Your Pathway for First-Time Users

After logging into

https://eprojectbuilder.lbl.gov/

visitors will be presented with a choice of pathways:

eProjectBuilder

or eProjecteXpress Choose the eProject Builder path that best meets your needs.

eProject Builder

eProject Builder (ePB) offers a full-featured suite of capabilities for all users.

Best for:

- Full-featured standardized calculations, project- and measure-level data
- Federal IDIQ, ESA, UESC, and direct-funded projects
- Meeting federal reporting requirements
- NAESCO Accreditation Applicants
- US DOE Qualified Provider Applicants

Visit the ePB Training Page to learn more

Use eProject Builder

eProject eXpress

NEW eProject eXpress (ePX) is now available for state and local governments and other users.

Best for:

- Public and private sector energy project implementors seeking streamlined functionality
- State and local governments
- Organizations recording energy project data and preserving key documents
- Organizations tracking project and program achievements

Visit the ePX Training Page to learn more

Use eProject eXpress

All projects reside in the eProject Builder system. Users can create and access projects under both the ePX and ePB pathways.



Đ	Initiate a New Project	~
	Manage Existing Projects or Enter Data for New Projects	~
	Download a Blank eProject eXpress Template	~



Create & Manage Projects Download ePB Template Download ePX Template Initiate a New Project Manage Projects

:

View & Generate Reports

Generate ePB Reports Generate ePX Reports

Training Resources

ePB Training Videos and Webinars ePX Training Videos and Webinars



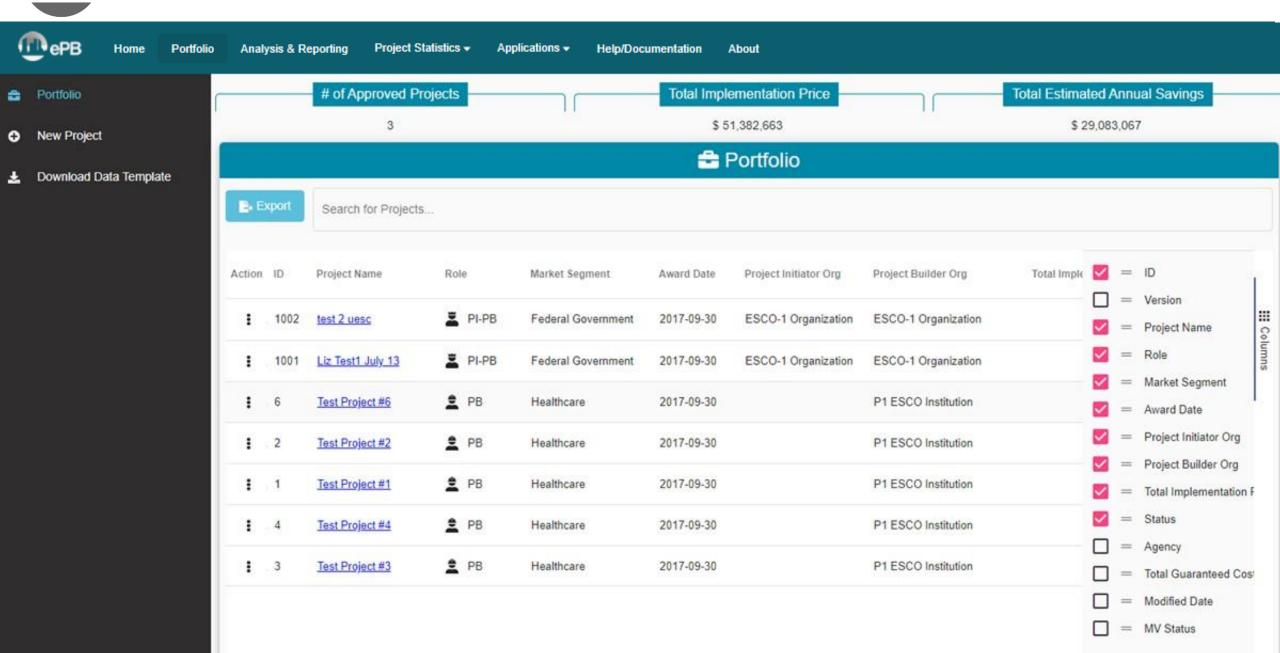
viewing ePX menu -



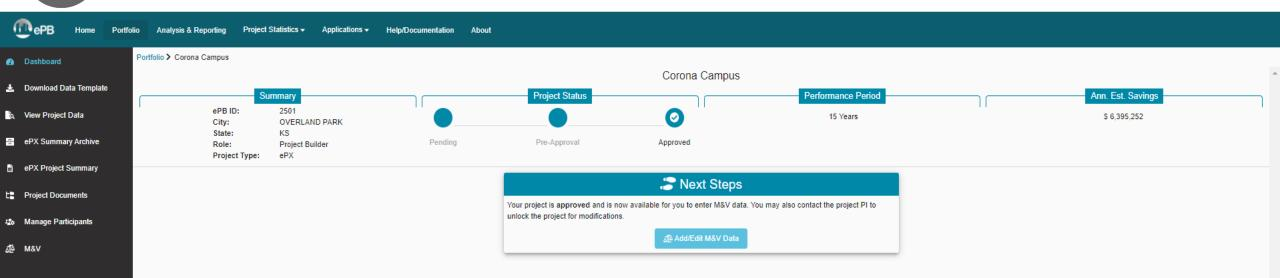
A quick tour around the Portfolio page

Pepb Home Portfolio Analysis & Reporting Project Statistics -Help/Documentation About # of Approved Projects **Total Implementation Price Total Estimated Annual Savings** 💼 Portfolio 7 \$ 89.886.960 \$ 63,165,325 Data Export 🖶 Portfolio New Project Search for Projects. L Download Data Template Award/Contract Sub-Market Action ID Project Name Role Market Segment Project Initiator Org Project Type Project Builder Org Total Implementation Price Total Guaranteed Cost Savings Status Signing Date . : 2512 Fall Campus #1 🐣 PI University/College S-energy Solutions LLC ePX LBNL \$2,000,000 \$2,250,000 Approved 💄 🕂 PI \$2,250,000 Approved 1 2511 August Campus State/Local Government State/local correctional facility S-energy Solutions LLC ePX LBNL \$2,000,000 Greensburg Correctional F. **_**+ State/Local Government State/local correctional facility S-energy Solutions LLC ePX LBNL : 2510 PI Pending 💄 PI K-12 Schools ePX LBNL 2509 eXpress Campus S-energy Solutions LLC 1 Pending 💄 🕨 🕹 S-energy Solutions LLC 2508 Any City, USA State/Local Government Municipality (village, town, . ePX LBNL Pending : 🐣 PI \$5,765,325 2501 Corona Campus State/Local Government S-energy Solutions LLC ePX Energy Services Coalition \$5,984,522 Approved : State agency Energy Services Coalition 2504 💄 🕹 🔒 State/Local Government ePX . Summer City Municipality (village, town, ... S-energy Solutions LLC Pending \$17,807,605 Approved 2499 💄 🕹 🕹 2020-09-30 ePB \$13,350,000 : Swan Campus Project State/Local Government State agency S-energy Solutions LLC Trident Energy 2497 Franklin 1 Campus 💄 🕨 🛛 State/Local Government 2020-09-30 S-energy Solutions LLC ePB \$13,350,000 \$17,807,605 Approved ÷ State agency Trident Energy 💄 🕨 🕹 ePB \$13,350,000 2492 SPLHC Campus State/Local Government State agency 2020-09-30 S-energy Solutions LLC Trident Energy \$24,495,066 Approved : 🐣 PI Trident Energy ÷ 2467 February Campus K-12 Schools 2020-09-30 S-energy Solutions LLC ePB \$13,350,000 \$17,807,605 Approved **_**+ ePB 1 2461 Agency 14 State/Local Government State agency 2020-09-30 S-energy Solutions LLC Trident Energy \$13,350,000 \$17,807,605 Pending 2391 BEST GESPC EVER 🚨 + PI State/Local Government 2018-09-15 S-energy Solutions LLC ePB Energy Services Coalition \$10,230,000 \$14,733,949 Pending ÷

Portfolio Page – View Options



A quick tour around a Project Dashboard





ePB Home Portfolio Analysis & Reporting Project Statistics -Help/Documentation About



+ New Project
Project Name *
Project name is required
Market Segment *
Market segment is required
Project Type *
eProject eXpress
Project type is required
Primary Project Location Zip Code *
Zip code is required
ESCO/Project Builder Email *
Project builder email is required
✓ OK X Cancel

min

Quick Links

viewing ePX menu 💌

Create & Manage Projects Download ePB Template Download ePX Template Initiate a New Project Manage Projects

View & Generate Reports Generate ePB Reports Generate ePX Reports

Training Resources ePB Training Videos and Webinars

ePX Training Videos and Webinars





Initiating a New Project (continued)

Teps Home Portfolio Analysis & Reporting Project Statistics - Help/Documentation About



	+ New Project	
	Project Name *	
	Project name is required	
	Market Segment *	
	State/Local Government	*
	Market segment is required	
	Project Type *	
	eProject eXpress	*
	Project type is required	
•	" Submarket *	_
	State agency	
	Municipality (village, town, city)	
	County (parish)	
	Special district (water/wastewater)	
	State/local correctional facility	
	Local/county community college	
	Eccarcounty continuinty college	

✓ OK × Cancel

viewing ePX menu -

Create & Manage Projects Download ePB Template Download ePX Template Initiate a New Project Manage Projects

View & Generate Reports

Generate ePB Reports Generate ePX Reports

Training Resources

ePB Training Videos and Webinars ePX Training Videos and Webinars

State and Local Submarket

epx Project Summary

f PB Analysis & Reporting Project Statistics - Help/Documentation About Home Portfolio Portfolio > Corona Campus Dashboard Corona Campus Unlock Project **Project Status** Performance Period Ann. Est. Savings Summary ePB ID: 2501 Le Download Data Template \odot 15 Years \$ 6,395,252 City: OVERLAND PARK KS State: New Project Data Pre-Approval Approved Role: Project Initiator Project Type: ePX nePX Summary Archive 📩 Download Project Documents 0 **PROJECT SUMMARY: Corona Campus** BASIC PROJECT INFORMATION Manage Participants <u>M&V فآه</u> Role Institution Name Title Email Phone Project Facilitator Sally Smith (913) 488-7208 Project Initiator (Customer) S-energy Solutions LLC Dale Hahs President dhahs@s-energysolutions.com Project Contact Information Project Builder (Contractor) Energy Services Coalition Dale Hahs daleshouse@kc.rr.com (913) 488-7208 Finance Specialist Primary Financier Project Identification Project Measures List Project Characteristics Task/Purchase Order # Advanced Metering Systems List of sites at project (separated by commas) Owner's Contract # Number of Buildings in Project Appliance/Plug load reductions Project Name Boiler Plant Improvements Corona Campus List of Buildings in Project (separated by commas) Primary Project Location-City OVERLAND PARK Building Automation Systems/Energy Management Control Systems Total Floor Area Affected by project (Square Feet) 351.000 Project Identification & Characteristics Primary Project Location-State KS Building Envelope Modifications Average Annual Energy Consumption of Affected Buildings (kWh/yr) 3.390.907 Primary Project Location-Zipcode 66213 Chilled Water, Hot Water, and Steam Distribution Systems Average Annual Electric Demand Charges for Affected Buildings (\$/yr) Chiller Plant Improvements Average Annual Natural Gas Energy Consumption of Affected Buildings (units) Ccf Agency Name 610,454 Market Segment State/Local Government Average Annual Natural Gas Energy Consumption of Affected Buildings (qty) Commissioning Finance Contract Terms Distributed Generation Average Annual Other1 Energy Consumption of Affected Buildings (fuel type) Project Agreement Type Guaranteed Savings Electric Motors and Drives Average Annual Other1 Energy Consumption of Affected Buildings (units) Contract Execution Date (mm/dd/yyyy) Electrical Peak Shaving/Load Shifting Average Annual Other1 Energy Consumption of Affected Buildings (qty) Primary Type of Financing Lease Energy Cost Reduction Through Rate Adjustments Average Annual Other2 Energy Consumption of Affected Buildings (fuel type) Secondary Type of Financing Energy Related Process Improvements Average Annual Other2 Energy Consumption of Affected Buildings (units) Financing Contract Terms Financing Issue Date (mm/dd/yyy) Energy/Utility Distribution Systems Average Annual Other1 Energy Consumption of Affected Buildings (qty) 2.75% Project Interest Rate Future/Other ECMs Average Annual Water Consumption of Affected Buildings (kgal)

Heating, Ventilating, and Air Conditioning

Lighting Improvements

Implementation Period (months)

Working Days to Complete IGA

15

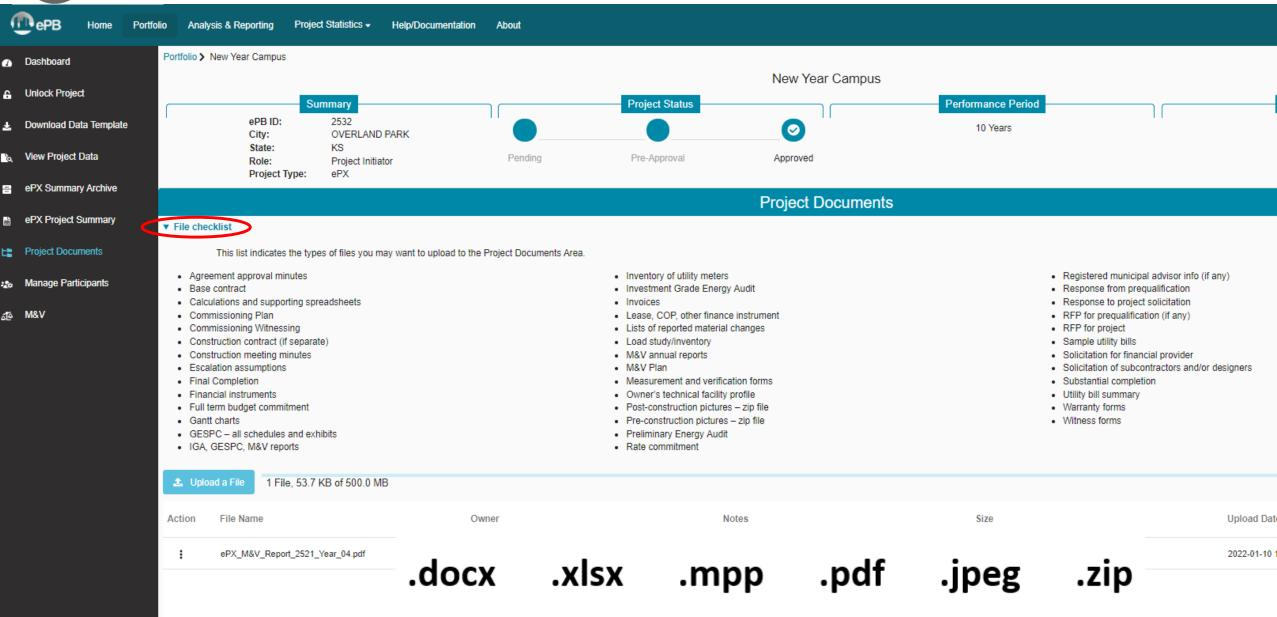
15

Finance Term (years)

Performance Period (years)

19

ePX Project Documents



ePX M&V Reports

Streamlined M&V Summary Reports

• Generate M&V reports with the click of a button.

Annual single-year reports (see example at right).

and

	ANNU	-	t eXpress E PERIOD M&V FOR	YEAR 1	
	Role	Institution	Name	Email	Phone
	Project Administrator or Owner's Rep	Owner's Rep	Jane Doe	Jane@owners.com	(415) 335-1679
Project Contact	Project Initiator (Customer)	ESCO-1 Organization	ESCO-1 Anderson	esco-1@test.com	(111) 222-3334
Information	Project Builder (ESCO)	ESCO-1 Organization	ESCO-1 Anderson	esco-1@test.com	(111) 222-3334
	ESCO M&V Specialist	M&V Specialist	John Smith	John@M&V.com	(415) 335-1679
	Other M&V Contact	Other M&V	Charlie Wright	Charlie@Otherm&v.com	(234) 345-6543
	Third Party Verifier	Third Party	Mabel Robson	Mabel@Thirdparty.com	(650) 967-7180
	Project Ide	entification		Annual Verified (Expec	ted) Savings - Resour
Project Identification & Kev	ePB ID#	2441	-	Electricity Savings Verified for the Year (kWh)	23,532
	Project Name	ePX Test Project		Electricity Cost Savings Verified for the Year (\$)	23,523
	Key	Dates		Electric Demand Cost Savings Verified for the Year (\$)	23,532
	Performance Year	1		Natural Gas Savings Verified for the Year (units)	MMBtu
Dates	M&V Report Submitted Date	8/12/2020		Natural Gas Savings Verified for the Year (qty)	23,532
	M&V Report Approved Date	9/15/2020		Natural Gas Cost Savings Verified for the Year (\$)	23,523
	M&V Report Due Date	8/12/2020		Other1 Savings Verified for the Year (type)	Heating Oil
	Project Acceptance Date	8/1/2019		Other1 Savings Verified for the Year (units)	kGal
	Third Party Verification Report Date	10/25/2020		Other1 Savings Verified for the Year (qty)	23,532
	Annual Verified (Expected)	Cost Savings – Project-Level		Other1 Cost Savings Verified for the Year (\$)	23,532
	Verified Project Cost Savings for the Year (\$)	\$23,532		Other2 Savings Verified for the Year (type)	Purchased Steam
Annual Verified (Expected) Project	Project Guaranteed Cost Savings for the Year (\$)	\$500,000		Other2 Savings Verified for the Year (units)	Ccf
Level Cost Savings	Cost Savings Shortfall or in Excess of Guaranteed Savings (\$)	\$23,532		Other2 Savings Verified for the Year (qty)	23,532



PERFORMANCE PERIOD M&V SUMMARY GUARANTEED AND VERIFIED COST SAVINGS

	(a)	(b)	(c)	(d)=(c)-(b)	
Implementation Period (Year 0)	Estimated Cost Savings	Guaranteed Cost Savings	Verified Cost Savings	Variance in Implementation Period Cost Savings	Status
Performance Period	(e)	(f)	(g)	(h)=(g)-(f)	
(Year)	Estimated Annual Cost Savings	Guaranteed Annual Cost Savings	Verified Annual Cost Savings	Variance in Annual Cost Savings	
1	\$685,635	\$633,421	\$677,700	\$44,279	Approved
2	\$685,635	\$646,090	\$785,642	\$139,552	Approved
3	\$685,635	\$659,011	\$786,641	\$127,630	Approved
4	\$685,635	\$672,192	\$786,641		Pre-Approva
5	\$685,635	\$670,287			
6	\$685,635	\$670,287			
7	\$685,635	\$670,287			
8	\$685,635	\$670,287			
9	\$685,635	\$670,287			
10	\$685,635	\$670,287			
11	\$685,635	\$670,287			
12	\$685,635	\$670,287			
13	\$685,635	\$670,287			
14	\$685,635	\$670,287			
15	\$685,635	\$670,287			
16	\$685,635	\$670,287			
17	\$685,635	\$670,287			
18	\$685,635	\$670,287			
19	\$685,635	\$670,287			
20	\$685,635	\$670,287			
21	\$685,635	\$670,287			
22	\$685,635	\$670,287			
Total Implementation & Performance Period	\$15,083,970	\$14,746,314			
Implementation & Performance Period to	Total Estimated Cost Savings	Total Guaranteed Cost Savings	Total Verified Cost Savings	Total Variance in Cost Savings	
Date ⁴	\$15,143,971	\$14,735,880	\$3,036,624	\$311,461	

Single page cumulative report showing annual project results to date at-a-glance

IMPORTANT INFORMATION:

1. Negative Variance in Annual Cost Savings indicates that the Verified Annual Cost Savings are less than the Guaranteed Cost Savings.

2. Please note that Annual Verified Performance Period Savings (and Implementation Period Savings, if allowed) may change as these totals may include M&V reports yet to be approved by the project owner.

ePX Custom Reports – can be saved and stored in Report Library

Project Statistics - Help/Documentation About

Analysis and Reporting

Custom Report Library	Custom Rep	port Builder						
Search	Save Report	t Export Results						
	Basic Anr	nual Report ii						
 Project - General 	BB Add a	a Calculated Field						
Project ID	:	Project Name						
Project Acceptance Date	:	Market Segment						
User Defined Project ID	•	Market Segment						
Purchase Order Number	:	Project Award Date						
Project Name	:	Annual Guaranteed Cost Savings						
Contract Number	:	ESCO Company Name						
City	· ·							
State	:	Total Guaranteed Cost Savings						
Zip Code	:	Proj. Year N-Total Verified (Expected)) annual cost savings					
Agency Name	Only in	nclude currently active projects						
Market Segment	Run Rep	_						
Project Builder Name	Run Rep							
Project Agreement Type	🖽 Table	Lini Plot						
Project Award Date/Contract Execution Date	Project Name	Market Segment	P	oject Award Date/Contract	Annual Guaranteed Cost Savings (\$)	Project Builder Organization	Total Guaranteed Cost Savings (\$)	Proj. Total Verified Annual Cost
Project Interest Rate (%)				Execution Date				Savings (\$)
Performance Period (Years)	BEST GESPC EVE	R State/Local Government	2018-09	-15	\$915,488.00	Energy Services Coalition	\$14,733,949.00	22

Drimony Electric Utility

ePX State Rollup Report

- Produces a statistical rollup report for any given state.
- Provides a top-line summary of all approved projects in the database, regardless of sector or project entry pathway (ePB or ePX).

eProject Builder State Rollup Report	[State Name]	[Date of Report]	
	[State Name]		Fields Include
Market	Total Number of Projects Initiated in ePB	Total Investment Amount (Without Financing) (\$)	Number of Projects
State Agency			Tatal & Arran
Municipality (Village, Town, City)			Total \$ Amount
County (Parish)			
Special District (Water/ Wastewater)			 Total Estimated Savings
State/Local Correctional Facility			
Local/County Community College			Total Guarantood Savings
Healthcare			 Total Guaranteed Savings
K-12 Schools			
University/College			 Total Verified Savings
Industrial			
Federal			Total Square Feet
Commercial (Leased)			
Commercial (Owner-occupied)			
Retail (Leased)			 Average Annual Estimated
Retail (Owner-occupied)			Energy Savings (MMBtu)
Public Housing			
Residential			Average Appuel Estimated
Hotel/Hospitality			Average Annual Estimated
Other			Water Savings (kGal)
IMPORTANT INFORMATION:			
(1) This table does not display any results that contain			
data for fewer than ten (10) projects, in order to protect			
the confidentiality of the data			
	-		

ePX Data Entry Template

Primary Project Location-Zip code

Essential	1
Important	2
Useful	3

eProjecteXpress PROJECT DATA UPLOAD TEMPLATE



Average Annual Electric Demand

Charges for Affected Buildings (\$/y

	030101					
Tracking	g project results is not comple					
	Role	Institution	Name	Title	Email	Phone
	Project Administrator or Owner's Rep ②					
Project	Customer (Project Initiator)	Information populates ePB via project initiation	Information populates ePB via project initiation	Information populates ePB via project initiation	Information populates ePB via project initiation	Information populates ePB via project initiation
Contact Information	ESCO (Project Builder)	Information populates ePB via project initiation	Information populates ePB via project initiation	Information populates ePB via project initiation	Information populates ePB via Project Registration or Initiation	Information populates ePB via project initiation
	Project Financial Advisor (2)					
	Primary Financier Lending Institution (2)					
	Project Identification					
	Project Ide	ntification	Project M Check all Inclu		Project Charact	eristics
	Project Ide Owner's Purchase Order or Task Order # 2	ntification			Project Charact List of Sites in Project (separated by commas) ②	eristics
	Owner's Purchase Order	ntification	Check all Inclu		List of Sites in Project (separated	eristics
	Owner's Purchase Order or Task Order # ②	ntification	Check all Inclu		List of Sites in Project (separated by commas) ②	eristics
Project Identificatio n &	Owner's Purchase Order or Task Order # ② Owner's Contract # ③	Information populates ePB via project	Check all Inclu	ded in Project ①	List of Sites in Project (separated by commas) ② Number of Buildings in Project 3	eristics

Chilled Water, Hot Water, and Steam Distribution Systems

Information populates ePB via project

initiation



Help, Documentation and Training

eProject Builder		eProject eXpress	
Upcoming Training Webinars	~	Upcoming Training Webinars	~
Data Templates	~	Data Templates	~
Training Documentation	~	Training Documentation	~
Key Features and Benefits of ePB	~	Key Features and Benefits of ePX	~
Training Videos	~	Training Videos	~

System Requirements: ePB supports Mozilla Firefox version 10.0.7 or higher, Google Chrome version 30 or higher, Safari 9, Internet Explorer 11, and Microsoft Edge. Users must also have installed Microsoft Excel 14.0 (2010/2011) or higher to be able to use the upload template functionality.



- Monthly ePX training webinars.
 - Support materials, guides and on-demand training videos: <u>https://eprojectbuilder.lbl.gov/help</u>
- Free one-on-one support for you and your team on how to use, optimize and customize for your program.
- Assistance entering your legacy project information into ePX to create a single source for all your project reporting.
- Technical support: <u>epb-support@lbl.gov</u>.

eProject eXpress

Upcoming Training Webinars

~

This webinar will introduce and guide state and local government paid-for-by savings project participants, program managers and their ESCOs on the use of eProject eXpress (ePX) as a streamlined pathway for entering and reporting data from energy efficiency projects like ESPC. All webinars cover the benefits of data collection, management and reporting, typical project workflow, a walk through of the data template, and a live demonstration of the website resource.

Current Webinar Presentation Slides

Introductory ePX webinars

Upcoming webinars are scheduled for the following dates and times:



We'd love your input!!

Let us know if . . . It sounds like ePX can help you too? You have suggestions?

If we should connect and help you get started?

U.S. DEPARTMENT OF

Energy Efficiency & Renewable Energy







Thank You!



Register for an account: <u>https://eprojectbuilder.lbl.gov</u>

Contact:

- Liz Stuart, Berkeley Lab: <u>epb-support@lbl.gov</u>.
- Dale L. Hahs, ePX Training Team: <u>dhahs@energyservicescoalition.org</u>